

BRAND GUIDE

BALFOUR | KS COLOR PALETTE



















KS YELLOW #F1E02B

PINK #FCD5C3

INDIGO #234674

RASPBERRY #951049

GRAY #67717F

GOLD FOIL

GOLD #C9A756

TYPOGRAPHY

Use Proxima Nova for emails, homepages, etc. Use Brandon Grotesque for only KS items.

PROXIMA NOVA

ABCDEFGHIJKLMNOPQRSTUVWXYZ abcdefghijklmnopqrstuvwxyz $1234567890^{\sim}!@\#\$\%^{*}()+=<>{}[]:;?/|$

WEIGHT & ITALIC OPTIONS: thin, light, regular, medium, semibold, bold, extrabold, black

BRANDON GROTESQUE

ABCDEFGHIJKLMNOPQRSTUVWXYZ abcdefghijklmnopqrstuvwxyz 1234567890~!@#\$%^&*()+=<>{}[]:;?/|\


WEIGHT & ITALIC OPTIONS: thin, light, regular, medium, bold, black

STYLE TIP:

- Kern to 150pts when set to uppercase.
- Kern to 25pts when set to lowercase and italics.

PATTERNS

Use any of the 7 patterns in Indigo, Gold, Raspberry, or KS Yellow. Lower the opacity when used behind images in emails.



LOGO

Use full color logo on white backgrounds. Go to all black logo if it clashes with the rest of the design. Logo has to be shown any time a ring, necklace, or lifestyle from the collection is featured.

VERTICAL LOGO




HORIZONTAL LOGO





Maintain good padding around logo












Email heros / Social posts - lifestyles with messaging embedded.

- Use Proxima Nova Bold for the "We're bringing you... new designs" tracked at -25 or 0.
- Use Proxima Nova Condensed
 Extrabold for the BOLD text in
 rectangle. Text is clipped out of the
 raspberry rectangle with a white
 rectangle behind it, opacity lowered
 to provide contrast against images.
- Use raspberry as the main rectangle color. Alternate colors are white or indigo, depending on the background.





Email heros / Large features with lifestyle and cluster image.

- Can have lifestyle on left or right side.
- Always have the cluster on white.
- Place a pattern behind the cluster's white rectangle to ground it, so it's not floating.





Breakdown of layout.

Pattern can be enlarged, turning down opacity to between 20-30% to keep it subtle.

Optional Free Gift flag for marketing materials.



Pattern goes behind cluster, can be extended to stretch across height of canvas.

Cluster image on white rectangle.

Lifestyle image only touching one side of the whole canvas.

Lifestyle image cropped in.

WHAT NOT TO DO

- Don't put any Kendra Scott jewelry on a colored background, only on white.
- Don't extend the pattern across the entire canvas.

Email heros / Features, only lifestyle (no messaging embedded).


- Only have the lifestyle image touching one side of the canvas.
- Have pattern opposite of the lifestyle's position.
- Can have 2 lifestyles, overlapping like bottom right example.





SMALL FEATURES

- Place lifestyle image in one corner, touching 2 sides of canvas.
- Place pattern in opposite corner, also touching 2 sides of canvas.
- Can alternate where lifestyle goes, just keep pattern in opposite corner.



Email heros / Features, clusters only.

Raspberry flags are used in dedicated Kendra Scott
Collection emails or on the landing page. Otherwise
the orange tag is used in marketing materials.

- Always have the jewelry on a white background.
- Have a pattern on the opposite side of the cluster.



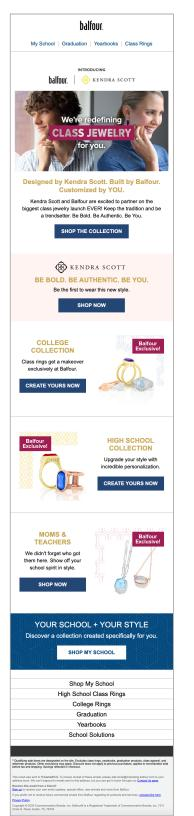


SMALL FEATURES

- Place cluster image in one corner, touching 2 sides of canvas.
- Place pattern in opposite corner, also touching 2 sides of canvas.
- Can also have cluster in top corner and pattern in bottom opposite corner, if you don't have a flag callout.







EMAIL, HOMEPAGE & SOCIAL EXAMPLES

